

Page 1 of 29

Report No: KS2209S4294SX1

TEST REPORT IEC/EN 60529

Degrees of protection provided by enclosures (IP code)

Report Number :: KS2209S4294SX1

Date of issue: October 15, 2022

Total number of pages: 299

Applicant's name.....: Dongguan Seplos Technology Co., Ltd

Dongguan, Guangdong, China

Test specification:

Standard: IEC 60529: 1989 + AMD1: 1999 + AMD2: 2013

EN 60529: 1992 + A2:2013

Test procedure....:: Test Report

Non-standard test method.....: N/A

Test Report Form No.....: IEC 60529 B

Test Report Form(s) Originator ... : KSIGN

Master TRF: Dated 2022-02-15

General disclaimer:

The test results presented in this report relate only to the object tested.

This report shall not be reproduced, except in full, without the written approval by KSIGN(Guangdong) Testing Co., Ltd.

The authenticity of this Test Report and its contents can be verified by KSIGN(Guangdong) Testing Co., Ltd., responsible for this Test Report.

Test item description.....: Lifepo4 battery pack

Trade Mark.....::

SEPLOS

Manufacturer: Same as applicant

Address: Same as applicant

Model/Type reference: PUSUNG-280

Ratings.....: Battery: 51.2V, 280Ah, 14.336KWh

TRF No. IEC 60529 B

KSIGN(Guangdong) Testing Co., Ltd.

Add.: West Side of 1/F., Building C, Zone A, Fuyuan New Factory, Jiujiu Industrial Park, Minzhu, Shatou, Shajing, Bao'an District, Shenzhen, Guangdong, China



Page 2 of 29

Testing procedure and testing location:

KSIGN(Guangdong) Testing Co., Ltd. Testing Laboratory:

Testing location/ address: West Side of 1/F., Building C, Zone A, Fuyuan New Factory, Jiujiu

Industrial Park, Minzhu, Shatou, Shajing, Bao'an District, Shenzhen,

Guangdong, China

Prepare by (name + signature) ..: Gavin Zhu

Report No: KS2209S4294SX1

Reviewed by (name + signature) : Garen Chen

Approved by (name + signature): Hardy Ding Gavin Zhu
Gaven Chen
Henely Ding

Summary of testing:

Tests performed (name of test and test clause):

The submitted samples were tested and found to comply with the requirements of:

- IEC 60529: 1989 + AMD1: 1999 + AMD2: 2013

- EN 60529: 1992 + A2:2013

Testing location:

KSIGN(Guangdong) Testing Co., Ltd.

West Side of 1/F., Building C, Zone A, Fuyuan New Factory, Jiujiu Industrial Park, Minzhu, Shatou, Shajing, Bao'an District, Shenzhen, Guangdong,

SE-PS048280

Summary of compliance with National Differences

List of countries addressed: National Differences and Group Differences.

 \square The product fulfils the requirements of EN 60529: 1992 + A2:2013.

Copy of marking plate:

Seplos Technology

PUSUNG-280

Nominal Energy

220906 0005 51.2V/280Ah/14.336KWh

Cell Chemistry LiFeP04

Communication Interface CAN, R S 485

Charge Voltage (V) 58.4V

Max. Charge / Discharge Current 200A Charge Temperature (°C) 0-50°C

Discharge Temperature (°C) -10-50°C

Storage Temperature (°C) -20-45°C

Weight (KG) 115KG

Dimension (mm) 750*440*251.5mm

TRF No. IEC 60529 B

KSIGN(Guangdong) Testing Co., Ltd.

Add.: West Side of 1/F., Building C, Zone A, Fuyuan New Factory, Jiujiu Industrial Park, Minzhu, Shatou, Shajing, Bao'an District, Shenzhen, Guangdong, China



Page 3 of 29

Report No: KS2209S4294SX1

IP23
☑ EUT with cable and plug☐ EUT without cable and plug
N/A
P (Pass)
F (Fail)
2022-10-14
2022-10-14 to 2022-10-15
appended to the report. o the report.
used as the decimal separator.
used as the decimal separator. Dongguan Seplos Technology Co., Ltd
N/N/
Dongguan Seplos Technology Co., Ltd Room 301, Building 6, No. 179 Kangyi Road, Qingxi
Dongguan Seplos Technology Co., Ltd Room 301, Building 6, No. 179 Kangyi Road, Qingxi
-



Page 4 of 29

Nepolt No. Nozzobo4zb4oA	Report	No:	KS2209S4294SX
--------------------------	--------	-----	---------------

		IEC 60529		
Clause	Requirement + Test	<u>"</u>	Result - Remark	Verdict
5	Degrees of protection a foreign objects indicate		rdous parts and against solid ristic numeral	_
5	The designation with a fir numeral implies that cond 5.1 and 5.2 are met.		IP2X	Р
	The first characteristic nu	meral indicates that:		_
	the enclosure provides pagainst access to hazard preventing or limiting the human body or an object	ous parts by ingress of a part of the		Р
	and simultaneously the e protection of equipment a solid foreign objects.			P
	An enclosure shall only be stated degree of protection characteristic numeral if lower degrees of protections.	on indicated by the first talso complies with all		Р
Ų.	However, the tests estab any one of the lower deg not necessarily be carried these tests would obviou	rees of protection need dout provided that		Р
5.1	Protection against access to hazardous parts			
)	Table 1 gives brief descrifor the degrees of protect hazardous parts.			Р
	Degrees of protection list specified only by the first and not by reference to the definition.	characteristic numeral		P
No.	To comply with the condi characteristic numeral, as shall be kept between the hazardous parts	dequate clearance		Р
	The tests are specified in	Clause 12.	~	Р
	Table 1 – Degrees of protection against access to hazardous parts indicated by the first characteristic numeral			
	First characteristic numeral	Test conditions (Clause)	Su Suc	_
	0	-402	288	N/A
	1	12.2		N/A
A Nic	2	12.2	22	Р
	3	12.2	No.	N/A

TRF No. IEC 60529 B

KSIGN(Guangdong) Testing Co., Ltd.

Add.: West Side of 1/F., Building C, Zone A, Fuyuan New Factory, Jiujiu Industrial Park, Minzhu, Shatou, Shajing, Bao'an District, Shenzhen, Guangdong, China



Page 5 of 29 Report No: KS2209S4294SX1 **IEC 60529** Clause Requirement + Test Result - Remark Verdict 12.2 N/A 12.2 5 N/A 6 12.2 N/A N/A In the case of the first characteristic numerals 3, 4, 5 and 6, protection against access to hazardous parts is satisfied if adequate clearance is kept. The adequate clearance should be specified by the relevant product committee in accordance with 12.3. Due to the simultaneous requirement specified N/A in Table 2, the definition "shall not penetrate" is given in Table I. 5.2 Protection against solid foreign objects P Table 2 gives brief descriptions and the definitions for the degrees of protection against the penetration of solid foreign objects including dust. P Degrees of protection listed in Tab II shall only be specified by the first characteristic numeral and not by reference to the brief description or definition. P The protection against the ingress of solid foreign objects implies that the object probes up to numeral 2 in Table 2 shall not fully penetrate the enclosure. This means that the full diameter of the sphere shall not pass through an opening in the enclosure. Object probes for numerals 3 and 4 shall not N/A penetrate the enclosure at all. Dust-protected enclosures to numeral 5 allow a N/A limited quantity of dust to penetrate under certain conditions. Dust-tight enclosures to numeral 6 do not allow N/A any dust to penetrate. P Note Enclosures assigned a first characteristic numeral of 1 to 4 generally exclude both regularly and irregularly shaped solid foreign objects provided that three mutually perpendicular dimensions of the object exceed

TRF No. IEC 60529 B

KSIGN(Guangdong) Testing Co., Ltd.

Add.: West Side of 1/F., Building C, Zone A, Fuyuan New Factory, Jiujiu Industrial Park, Minzhu, Shatou, Shajing, Bao'an District, Shenzhen, Guangdong, China

P

Tel.: +86 755 2985 2678 Fax.: +86 755 2985 2397 E-mail: info@gdksign.cn Website: www.gdksign.com

the appropriate figure in column 3 of Table 2.

Table 2 - Degrees of protection against solid

The tests are specified in Clause 13.

characteristic numeral

foreign objects indicated by the first



Page 6 of 29

Report No:	KS2209S4294SX1
------------	----------------

IEC 60529				
Clause	Requirement + Test		Result - Remark	Verdict
	First characteristic numeral	Test conditions (Clause)		_
	0	Min		N/A
	1	13.2	A.	N/A
	2	13.2		Р
	3	13.2	AAS"	N/A
24 Juni	4	13.2		N/A
V	5	13.4	20/29	N/A
		13.5	29k Marjar	1
	6	13.4	N999	N/A
	- 80	13.6		
	The full diameter of the o		Ju	Р

6	Degrees of protection against ingress of wate characteristic numeral	r indicated by the second	_
	The second characteristic numeral indicates the degree of protection provided by enclosures with respect to harmful effects on the equipment due to the ingress of water.		Р
	The tests for the second characteristic numeral are carried out with fresh water. The actual protection may not be satisfactory if cleaning operations with high pressure and temperature water jet outside the requirements of second characteristic numeral 9 and/or solvents are used.		P
	Table 3 gives brief descriptions and definitions of the protection for the degrees represented by the second characteristic numeral.		Р
	Degrees of protection listed in Table 2I shall be specified only by the second characteristic numeral and not by reference to the brief description or definition.		Р
	The tests are specified in Clause 14.		P
	Up to and including second characteristic numeral 6, the designation implies compliance also with the requirements for all lower characteristic numerals.		P
	However, the tests establishing compliance with any one of the lower degrees of protection need not necessarily be carried out provided that these tests obviously would be met if applied.		N/A

TRF No. IEC 60529 B

KSIGN(Guangdong) Testing Co., Ltd.

Add.: West Side of 1/F., Building C, Zone A, Fuyuan New Factory, Jiujiu Industrial Park, Minzhu, Shatou, Shajing, Bao'an District, Shenzhen, Guangdong, China



Page 7 of 29

Report N	No: I	(S2209	98429	4SX1
----------	-------	--------	-------	------

	A	IEC 60529	/28	
Clause	Requirement + Test	<u>"</u>	Result - Remark	Verdict
~ 166	An enclosure designated characteristic numeral 9 cunsuitable for exposure to (designated by second characteristic numeral or 6) and immersion in was second characteristic numerate comply with requirem unless it is dual multiple of	only is considered o water jets naracteristic numeral 5 ater (designated by meral 7 or 8) and need ents for numeral 7 or 8		N/A
	Enclosures for "versatile" in the last column shall mexposure to both water je continuous immersion.	eet requirements for		N/A
	Enclosures for "restricted in the last column are corfor the conditions to which	nsidered suitable only		P
	Table 3 – Degrees of prowater indicated by the snumeral			_
j	Second characteristic numeral	Test conditions (Clause)		_
7	0	Al A		N/A
	1	14.2.1		N/A
N	2	14.2.2	N. C.	N/A
	3	14.2.3	Acceptance	Р
	4	14.2.4	Sy	N/A
	5	14.2.5		N/A
	6	14.2.6	//	N/A
	7	14.2.7		N/A
	8	14.2.8		N/A
	9	14.2.9		N/A

7	Degrees of protection against access to hazardous parts indicated by the additional letter		_
	The additional letter indicates the degree of protection of persons against access to hazardous parts.		N/A
	Additional letters are only used:		_
	if the actual protection against access to hazardous parts is higher than that indicated by the first characteristic numeral;		N/A

TRF No. IEC 60529 B

KSIGN(Guangdong) Testing Co., Ltd.

Add.: West Side of 1/F., Building C, Zone A, Fuyuan New Factory, Jiujiu Industrial Park, Minzhu, Shatou, Shajing, Bao'an District, Shenzhen, Guangdong, China



Page 8 of 29

Report No: KS2209S4294SX

Control of the Contro		IEC 60529		
Clause	Requirement + Test	<u> </u>	Result - Remark	Verdict
	or if only the protection a hazardous parts is indica characteristic numeral be an X.	ted, the first		N/A
	For example, such highe provided by barriers, suit or distances inside the er	able shape of openings		N/A
	Table 4 gives access pro convention as representa human body or objects h the definitions for the deg against access to hazard additional letters.	ative of parts of the eld by a person and grees of protection		N/A
	An enclosure shall only be stated degree of protection additional letter if the enclosure with all lower degrees of	on indicated by the closure also complies		N/A
	However, the tests estab any one of the lower deg not necessarily be carried these tests obviously wo	rees of protection need d out provided that		N/A
	The tests are specified in	Clause 15.	aN/J	N/A
	See Annex A for example	es of the IP Coding.	No.	N/A
	Table 4 – Degrees of pr access to hazardous pa additional letter			_
	Additional letter	Test conditions (Clause)		_
	A	15.2	<u> </u>	N/A
	В	15.2	/ 337	N/A
	С	15.2	A 77	N/A
₹Nic	D	15.2		N/A

8	Supplementary letters	Supplementary letters		
	In the relevant product standard, supplementary information may be indicated by a supplementary letter following the second characteristic numeral or the additional letter.		N/A	
. \$	Such exceptional cases shall conform with the requirements of this basic safety standard and the product standard shall state clearly the additional procedure to be carried out during tests for such a classification.		N/A	

TRF No. IEC 60529 B

KSIGN(Guangdong) Testing Co., Ltd.

Add.: West Side of 1/F., Building C, Zone A, Fuyuan New Factory, Jiujiu Industrial Park, Minzhu, Shatou, Shajing, Bao'an District, Shenzhen, Guangdong, China



Page 9 of 29

Report No: NSZZU9S4Z94SX	Report	No:	KS2209S4294SX
--------------------------	--------	-----	---------------

		IEC 60529	///	
Clause	Requirer	ment + Test	Result - Remark	Verdict
		ers listed below have already been ed and have the significance as stated:		N/A
	Letter	Significance		_
	H,	High-voltage apparatus	, Ac	N/A
	M	Tested for harmful effects due to the ingress of water when the movable parts of the equipment (e.g. the rotor of a rotating machine) are in motion		N/A
	S	Tested for harmful effects due to the ingress of water when the movable parts of the equipment (e.g. the rotor of a rotating machine) are stationary		N/A
	W	Suitable for use under specified weather conditions and provided with additional protective features or processes		N/A
	Other let	ters may be used in product standards.	100	N/A
N.	the degr	ence of the letters S and M implies that ee of protection does not depend on parts of the equipment are in motion or		N/A
5	This may	y necessitate tests being done under ditions.	No.	N/A
	one of the	r, the test establishing compliance with nese conditions is generally sufficient, I that the test in the other condition y would be met if applied		N/A

9	Examples of designations with the IP Code	_
---	---	---

10	Marking		_
2	The requirements for marking shall be specified in the relevant product standard.	~	Р
	Where appropriate, such a standard should also specify the method of marking which is to be used when:		P
	one part of an enclosure has a different degree of protection to that of another part of the same enclosure		Р
	the mounting position has an influence on the degree of protection		Р
	the maximum immersion depth and time are indicated	N. 196	N/A

TRF No. IEC 60529 B

KSIGN(Guangdong) Testing Co., Ltd.

Add.: West Side of 1/F., Building C, Zone A, Fuyuan New Factory, Jiujiu Industrial Park, Minzhu, Shatou, Shajing, Bao'an District, Shenzhen, Guangdong, China



Page 10 of 29

Report	No: KS2209S4294SX	(1
--------	-------------------	----

		12 32/37	
Clause	Requirement + Test	Result - Remark	Verdict

11	General requirements for tests		_
11.1	Atmospheric conditions for water or dust test	S	_
N	Unless otherwise specified in the relevant product standard, the tests should be carried out under the standard atmospheric conditions described in IEC 60068-1.		Р
F	The recommended atmospheric conditions during the tests are as follows:		_
	Temperature range: 15 to 35°C Relative humidity: 25 to 75% Air pressure: 86 to 106 kPa (860 to 1060 mbar)		P
11.2	Test samples		
	The tests specified in this standard are type tests.		Р
	Unless otherwise specified in a relevant product standard, the test samples for each test shall be in a clean and new condition, with all parts in place and mounted in the manner stated by the manufacturer.		Р
)	If it is impracticable to test the complete equipment, representative parts or smaller equipment having the same full-scale design details shall be tested		N/A
	The relevant product standard shall specify details such as:		P
	the number of samples to be tested;	(4)	Р
	the conditions for mounting, assembling and positioning of the samples, for example by the use of an artificial surface (ceiling, floor or wall);		Р
QNa.	the pre-conditioning, if any, which is to be used;		Р
	whether to be tested energized or not;		N/A
	whether to be tested with its parts in motion or not.		N/A
	In the absence of such specification, the manufacturer's instructions shall apply.		P
11.3	Application of test requirements and interpret	tation of test results	_
	The application of the general requirements for tests and the acceptance conditions for equipment containing drain-holes or ventilation openings is the responsibility of the relevant technical Committee.		N/A

TRF No. IEC 60529 B

KSIGN(Guangdong) Testing Co., Ltd.

Add.: West Side of 1/F., Building C, Zone A, Fuyuan New Factory, Jiujiu Industrial Park, Minzhu, Shatou, Shajing, Bao'an District, Shenzhen, Guangdong, China



		Page 11 of 29	Report No: KS2209	S4294SX1
		IEC 60529	///	
Clause	Requirement + Tes	et .	Result - Remark	Verdict
		such specification the standard shall apply.	N. T. C.	P
	responsibility of the Committee. In the acceptance of a sp	of test results is the e relevant Technical absence of a specification the pecification the acceptance tandard shall at least apply		P
11.4	Combination of to	est conditions for the first ch	aracteristic numeral	_
S.		first characteristic numeral conditions are met for this		P
		ditions for degrees of d by the first characteristic		_
	First	Test for pro	tection against	Р
	characteristic numeral	Access to hazardous parts	Solid foreign objects	
4	0	No test required	No test required	N/A
1		The sphere of 50 mm Ø shall not fully penetrate and adequate clearance shall be kept		N/A
	2	The jointed test finger may penetrate up to its 80 mm length, but adequate clearance shall be kept	The sphere of 12.5 mm Ø shall not fully penetrate	Р
	3		nall not penetrate and adequate shall be kept	N/A
	4		hall not penetrate and adequate shall be kept	N/A
	5	The test wire of 1.0 mm Ø sha not penetrate and adequate clearance shall be kept		N/A
<u> </u>	6	The test wire of 1.0 mm Ø sha not penetrate and adequate clearance shall be kept	Dust-tight as specified in table 2	N/A
11.5	Empty enclosure	s		_
	inside, detailed red by the enclosure n instructions for the hazardous parts o	tested without equipment quirements shall be indicated nanufacturer in his arrangement and spacing of parts which might be netration of foreign objects or	Enclosure is tested with equipment inside	N/A

TRF No. IEC 60529 B

KSIGN(Guangdong) Testing Co., Ltd.

Add.: West Side of 1/F., Building C, Zone A, Fuyuan New Factory, Jiujiu Industrial Park, Minzhu, Shatou, Shajing, Bao'an District, Shenzhen, Guangdong, China



Clause

degree of protection of the final product.

Page 12	of 29 Report N	o: KS2209S4294SX1
IEC 605	529	
Requirement + Test	Result - Remark	Verdict
The manufacturer of the final assembly sha ensure that after the electrical equipment is enclosed the enclosure meets the declared degree of protection of the final product	×	N/A

12	Tests for protection against access to hazard characteristic numeral	ous parts indicated by the first	_
12.1	Access probes		_
	Access probes to test the protection of persons against access to hazardous parts are given in table 6.		Р
12.2	Test conditions	× ×	_
	The access probe is pushed against or (in case of the test for first characteristic numeral 2) inserted through any openings of the enclosure with the force specified in table 6.		Р
	For tests on low-voltage equipment, a low-voltage supply (of not less than 40 V and not more than 50 V) in series with a suitable lamp should be connected between the probe and the hazardous parts inside the enclosure. Hazardous live parts covered only with varnish or paint, or protected by oxidation or by a similar process, are covered by a metal foil electrically connected to those parts which are normally live in operation.		N/A
	The signal-circuit method should also be applied to the hazardous moving parts of high-voltage equipment.		N/A
	Internal moving parts may be operated slowly, where this is possible.		N/A
12.3	Acceptance conditions	ia XII	_
3	The protection is satisfactory if adequate clearance is kept between the access probe and hazardous parts.		Р
	For the test of first characteristic numeral 1, the access probe 50 mm diameter shall not completely pass through the opening.		N/A



Page 13 of 29

Report	No: ł	\S2209S4294SX1
--------	-------	----------------

	IEC 60529	1289	
Clause	Requirement + Test	Result - Remark	Verdict
No	For the test of first characteristic numeral 2, the jointed test finger may penetrate to its 80 mm length, but the stop face (Ø 50 x 20 mm) shall not pass through the opening. Starting from the straight position, both joints of the test finger shall be successively bent through an angle of up to 90° with respect to the axis of the adjoining section of the finger and shall be placed in every possible position.		P
	See Annex A for further clarification. Adequate clearance means	IP2X	Р
12.3.1	For low-voltage equipment (rated voltages not d.c.)	exceeding 1000 V a.c. and 1500 V	1
	The access probe shall not touch hazardous live parts.		Р
	If adequate clearance is verified by a signal circuit between the probe and hazardous parts, the lamp shall not light.		N/A
12.3.2	For high-voltage equipment (rated voltages ex d.c.)	ceeding 1000 V a.c. and 1500 V	_
	When the access probe is placed in the most unfavourable position(s), the equipment shall be capable of withstanding the dielectric tests as specified in the relevant product standard applicable to the equipment.		N/A
	Verification may be made either by dielectric test or by inspection of the specified clearance dimension in air which would ensure that the tests would be satisfactory under the most unfavourable electric field configuration (see IEC 60071-2).		N/A
	In the case where an enclosure includes sections at different voltage levels the appropriate acceptance conditions for adequate clearance shall be applied for each section.		N/A
12.3.3	For equipment with hazardous mechanical pa	arts	_
	The access probe shall not touch hazardous mechanical parts.		N/A
	If adequate clearance is verified by a signal circuit between the probe and hazardous parts, the lamp shall not light.		N/A

13	Tests for protection against solid foreign objects indicated by the first characteristic numeral	ı
13.1	Test means	1

TRF No. IEC 60529 B

KSIGN(Guangdong) Testing Co., Ltd.

Add.: West Side of 1/F., Building C, Zone A, Fuyuan New Factory, Jiujiu Industrial Park, Minzhu, Shatou, Shajing, Bao'an District, Shenzhen, Guangdong, China



Page 14 of 29

Report No: KS2209S4294SX1

		IEC 60529		JUIT NO. NO2209	
Clause	Requirement + T	est	Result - Remark		Verdict
	Test means and given in table 7.	the main test conditions are	XV		P
	Table 7 – Test means for the tests for protection against solid foreign objects				1
	First characteristic numeral	Test means	Test force	Test conditions	ı
294 1000	0	No test required	- /	V -	N/A
V	1	Rigid sphere without handle or guard 50 mm diameter	50 N ±10%	13.2	N/A
	2	Rigid sphere without handle or guard 12,5 mm diameter	30 N ±10%	13.2	P
	3	Rigid steel rod 2.5 mm diameter with edges free from burrs	3 N ±10%	13.2	N/A
a	4	Rigid steel wire 1 mm diameter with edges free from burrs	1 N ±10%	13.2	N/A
12	5	Dust chamber Figure 2, with or without underpressure	- 3	13.4 and 13.5	N/A
N	6	Dust chamber Figure 2, with underpressure		13.4 and 13.6	N/A
13.2	Test conditions	for first characteristic numera	als 1, 2, 3, 4		
		is pushed against any openings with the force specified in table			P
13.3	Acceptance cor	nditions for first characteristic	numerals 1, 2, 3, 4	1 ()	_
		satisfactory if the full diameter cified in table 7 does not pass ning.	a a		Р
13.4	Dust test for firs	st characteristic numerals 5 ar	nd 6	7	_
	incorporating the figure 2 whereby may be replaced maintain the talcolosed test cham shall be able to posieve the nomina um and the nomi wires 75 um. The be used is 2 kg p	using a dust chamber basic principles shown in the powder circulation pump by other means suitable to um powder in suspension in a ber. The talcum powder used bass through a square-meshed all wire diameter of which is 50 nal width of a gap between amount of talcum powder to ber cubic metre of the test. It shall not have been used for			N/A

TRF No. IEC 60529 B

KSIGN(Guangdong) Testing Co., Ltd.

Add.: West Side of 1/F., Building C, Zone A, Fuyuan New Factory, Jiujiu Industrial Park, Minzhu, Shatou, Shajing, Bao'an District, Shenzhen, Guangdong, China



	Page 15 of 29	Report No: KS2209	S4294SX
100 A 111 (100 A)	IEC 60529	///	
Clause	Requirement + Test	Result - Remark	Verdict
	Enclosures are of necessity in one of two categories:	W 2000 P	1
	Category 1: Enclosures where the normal working cycle of the equipment causes reductions in air pressure within the enclosure below that of the surrounding air, e.g., due to thermal cycling effects.		N/A
	Category 2: Enclosures where no pressure difference relative to the surrounding air is present		N/A
	Category 1 enclosures:		1
	The enclosure under test is supported inside the test chamber and the pressure inside the enclosure is maintained below the surrounding atmospheric pressure by a vacuum pump.	M.	N/A
	The suction connection shall be made to a hole specially provided for this test.		N/A
	If not otherwise specified in the relevant product standard, this hole shall be in the vicinity of the vulnerable parts.		N/A
No.	If it is impracticable to make a special hole, the suction connection shall be made to the cable inlet hole.		N/A
	If there are other holes (e.g., more cable inlet holes or drain-holes) these shall be treated as intended for normal use on site.	2	N/A
	The object of the test is to draw into the enclosure, by means of depression, a volume of air 80 times the volume of the sample enclosure tested without exceeding the extraction rate of 60 volumes per hour.		N/A
Ac	In no event shall the depression exceed 2 kPa (20 mbar) on the manometer shown in figure 2.	Mile Surpe	N/A
	If an extraction rate of 40 to 60 volumes per hour is obtained the duration of the test is 2 h.	No.	N/A
	If, with a maximum depression of 2 kPa (20 mbar), the extraction rate is less than 40 volumes per hour, the test is continued until 80 volumes have been drawn through, or a period of 8 h has elapsed.		N/A
	or a period of 8 h has elapsed.	/ 33	N/A
	Category 2 enclosures:	AN 7	_

TRF No. IEC 60529 B

KSIGN(Guangdong) Testing Co., Ltd.

Add.: West Side of 1/F., Building C, Zone A, Fuyuan New Factory, Jiujiu Industrial Park, Minzhu, Shatou, Shajing, Bao'an District, Shenzhen, Guangdong, China



Page 16 of 29 Report No: KS2209S4294SX1

	IEC 60529		
Clause	Requirement + Test	Result - Remark	Verdict
	The enclosure under test is supported in its normal operating position inside the test chamber, but is not connected to a vacuum pump.		N/A
	Any drain-hole normally open shall be left open for the duration of the test.		N/A
A	The test shall be continued for a period of 8h	1/2	N/A
All hims	Category 1 and category 2 enclosures:		_
	If it is impracticable to test the complete enclosure in the test chamber, one of the following procedures shall be applied:		N/A
	testing of individually enclosed sections of the enclosure;		N/A
	testing of representative parts of the enclosure, comprising components such as doors, ventilation openings, joints, shaft seals, etc., in position during test;		N/A
N.	testing of a smaller enclosure having the same full-scale design details.		N/A
n _o	In the last two cases, the volume of air to be drawn through the enclosure under test shall be the same as for the whole enclosure in full scale		N/A
13.5	Special conditions for first characteristic num	neral 5	_
13.5.1	Test conditions for first characteristic numera	al 5	_
	The enclosure shall be deemed category 1 unless the relevant product standard for the equipment specifies that the enclosure is category 2.		N/A
13.5.2	Acceptance conditions for first characteristic	numeral 5	_
	The protection is satisfactory if, on inspection, talcum powder has not accumulated in a quantity or location such that, as with any other kind of dust, it could interfere with the correct operation of the equipment or impair safety.		N/A
	Except for special cases to be clearly specified in the relevant product standard, no dust shall deposit where it could lead to tracking along the creepage distances.		N/A
13.6	Special conditions for first characteristic num	neral 6	_
13.6.1	Test conditions for first characteristic numera	al 6	_
25	The enclosure shall be deemed category 1, whether reductions in pressure below the atmospheric pressure are present or not.	The state of the s	N/A

TRF No. IEC 60529 B

KSIGN(Guangdong) Testing Co., Ltd.

Add.: West Side of 1/F., Building C, Zone A, Fuyuan New Factory, Jiujiu Industrial Park, Minzhu, Shatou, Shajing, Bao'an District, Shenzhen, Guangdong, China



	Page 17 of 2	9 Report No	: KS2209S4294SX1
	IEC 60529	////	
Clause	Requirement + Test	Result - Remark	Verdict
13.6.2	Acceptance conditions for first characterist	ic numeral 6	<i></i>
	The protection is satisfactory if no deposit of dust is observable inside the enclosure at the end of the test.	No.	N/A

14	Tests for protection against water indicated by the second characteristic numeral				<u> </u>	
14.1	Test means		>	//	5	_
	The test mean	ns and the main to 8.	est conditions are			Р
	Table 8 – Test means and mai conditions for the tests for proagainst water					-
	Second charact. numeral	Test means	Water flow rate	Duration of test	Test conditions	_
1	//0	No test required	//>	_		N/A
	1	Drip box Figure 3 Enclosure on turntable	1 mm/min	10 min	14.2.1	N/A
	2	Drip box Figure 3 Enclosure in 4 fixed positions of 15° tilt	3 mm/min	2.5 min for each position of tilt	14.2.2	N/A
	3	Oscillating tube Figure 4 Spray ± 60° from vertical, distance max. 200 mm	0.07 l/min ± 5% per hole, multiplied by number of holes	10 min	14.2.3 a)	Р
	nig	or Spray nozzle Figure 5 Spray ± 60° from vertical	10 l/min ± 5%	1 min/m² at least 5 min	14.2.3 b)	<u> </u>
	4	As for numeral 3 Spray ± 180° from vertical	As for n	umeral 3	14.2.4	N/A



		//	Page 18 of 29	Rep	oort No: KS2209	S4294SX1
			IEC 60529			
Clause	Requirement	+ Test		Result - Remark		Verdict
	5	Water jet hose nozzle Figure 6 Nozzle 6.3 mm diameter, distance 2.5 m to 3 m	12.5 l/min ± 5%	1 min/m² at least 3 min	14.2.5	N/A
	6	Water jet hose nozzle Figure 6 Nozzle 12.5 mm diameter, distance 2.5 m to 3 m	100 l/min ± 5%	1 min/m² at least 3 min	14.2.6	N/A
	7	Immersion tank Water-level on enclosure: 0.15 m above top 1 m above bottom	_	30 min	14.2.7	N/A
ď	8	Immersion tank Water-level: by agreement	5	by agreement	14.2.8	N/A
	9	Fan jet nozzle Figure 7 Test of small enclosure on turntable Figure 12 Turntable speed (5 ± 1) r/min Spray at 0°, 30°, 60°, 90° Or Test of large enclosures as per intended use Spray from all practical directions Distance (175 ± 25) mm	(15 ± 1) I/min	30 s per position 1 min/m2 at least 3 min	14.2.9 a)	N/A
14.2	Test condition	ons				_
	Test means and main test conditions are given in Table 8.					P
	protection – ir characteristic	rning compliance n particular for sec numerals 5/6 (wa (immersion) – are	cond ter jets) and			N/A
. Qw.	The tests are	conducted with fre	esh water.			N/A

TRF No. IEC 60529 B

KSIGN(Guangdong) Testing Co., Ltd.

Add.: West Side of 1/F., Building C, Zone A, Fuyuan New Factory, Jiujiu Industrial Park, Minzhu, Shatou, Shajing, Bao'an District, Shenzhen, Guangdong, China



	Page 19 of 29	Report No: KS2209	S4294SX1
	IEC 60529		
Clause	Requirement + Test	Result - Remark	Verdict
	During the tests for IPX1 to IPX6 the water temperature should not differ by more than 5 K from the temperature of the specimen under test.		P
	If the water temperature is more than 5 K below the temperature of the specimen a pressure balance shall be provided for the enclosure.		N/A
	For IPX7 and IPX9 details of the water temperature are given in 14.2.7 and 14.2.9 respectively.		N/A
	During the test, the moisture contained inside the enclosure may partly condense. The dew which may thus deposit shall not be mistaken for an ingress of water.		P
	For the purpose of the tests, the surface area of the enclosure is calculated with a tolerance of 10%.		Р
ÇIÎ.	Adequate safety precautions should be taken when testing the equipment in the energized condition		Р
14.2.1	Test for second characteristic numeral 1 with	the drip box	_
)	The test is made with a device which produces a uniform flow of water drops over the whole area of the enclosure.		N/A
	The turntable on which the enclosure is placed has a rotation speed of 1 r/min and the eccentricity (distance between turntable axis and specimen axis) is approximately 100 mm.		N/A
	The enclosure under test is placed in its normal operating position under the drip box, the base of which is larger than that of the enclosure.		N/A
Ž.	Except for enclosures designed for wall or ceiling mounting, the support for the enclosure under test should be smaller than the base of the enclosure.		N/A
	An enclosure normally fixed to a wall or ceiling is fixed in its normal position of use to a wooden board having dimensions which are equal to those of that surface of the enclosure which is in contact with the wall or ceiling when the enclosure is mounted as in normal use.		N/A
	The duration of test is 10 min.	(28)	N/A
14.2.2	Test for second characteristic numeral 2 with	the drip box	_

TRF No. IEC 60529 B

KSIGN(Guangdong) Testing Co., Ltd.

Add.: West Side of 1/F., Building C, Zone A, Fuyuan New Factory, Jiujiu Industrial Park, Minzhu, Shatou, Shajing, Bao'an District, Shenzhen, Guangdong, China



Page 20 of 29

Report No: KS2209S4294SX1

			IEC 60529		Y	
Clause	Requirement + To	est		Result - Remark		Verdict
	The dripping dev 14.2.1 adjusted to specified in Table	o provide the wa		X.		N/A
	The table on which not turn as in the characteristic number 1	case of the test				N/A
	The enclosure is four fixed position 15° on either side perpendicular pla	ns of tilt. These pe of the vertical i	oositions are n two mutually			N/A
	The total duration	of the test is 10) min.	Million Control		N/A
14.2.3	Test for second	characteristic	numeral 3 with	oscillating tube	or spray nozzle	_
	The test is made devices describe accordance with	d in Figure 4 and	d in Figure 5 in	<u> </u>	Į.	Р
	a) Conditions wh Figure 4 (oscillati		t device as in			Р
<u> </u>	b) Conditions wh Figure 5 (spray n		t device as in			Р
14.2.4	Test for second	characteristic numeral 4 with oscillating tube or spray nozzle		_		
)	The test is made devices describe accordance with	d in Figure 4 and	d in Figure 5 in			N/A
	a) Conditions wh Figure 4 (oscillati		t device as in	8		N/A
	b) Conditions wh Figure 5 (spray n		t device as in			N/A
×	Table 9 – Total vand IPX4 test cohole q _{vi} = 0.07 I/	onditions -Mea				-
8	Tube radius R mm	Number of open holes N (1)	Total water flow Qv I/min	Number of open holes 1)	Total water flow qv I /min	_
Y.	200	8	0.56	12	0.84	N/A
	400	16	1.1	25	1.8	N/A
	600	25	1.8	37	2.6	N/A
	800	33	2.3	50	3.5	N/A
	1000	41	2.9	62	4.3	N/A
	1200	50	3.5	75	5.3	N/A
₹%.	1400	58	4.1	87	6.1	N/A
K PO	1600	67	4.7	100	7.0	N/A

TRF No. IEC 60529 B

KSIGN(Guangdong) Testing Co., Ltd.

Add.: West Side of 1/F., Building C, Zone A, Fuyuan New Factory, Jiujiu Industrial Park, Minzhu, Shatou, Shajing, Bao'an District, Shenzhen, Guangdong, China



Page 21 of 29

Report No: KS2209S4294SX1

	IEC 60529	/28	
Clause	Requirement + Test	Result - Remark	Verdict
	(1) Depending on the actual arrangement of the distance, the number of open holes N may be income.		N/A
14.2.5	Test for second characteristic numeral 5 with	the 6.3 mm nozzle	_
	The test is made by spraying the enclosure from all practicable directions with a stream of water from a standard test nozzle as shown in Figure 6.		N/A
Zhik Jinge	The conditions to be observed are as follows:		_
V	internal diameter of the nozzle: 6,3 mm;		N/A
	delivery rate: 12.5 l/min ± 5%;	AMU'	N/A
	water pressure: to be adjusted to achieve the specified delivery rate;	N	N/A
	core of the substantial stream: circle of approximately 40 mm diameter at 2.5 m distance from nozzle;		N/A
4	test duration per square metre of enclosure surface area likely to be sprayed: 1 min;		N/A
Ţ.	minimum test duration: 3 min;		N/A
	distance from nozzle to enclosure surface: between 2.5 and 3 m		N/A
14.2.6	Test for second characteristic numeral 6 with	the 12.5 mm nozzle	1
	The test is made by spraying the enclosure from all practicable directions with a stream of water from a standard test nozzle as shown in Figure 6.		N/A
	The conditions to be observed are as follows:	1.20	_
	internal diameter of the nozzle: 12.5 mm;		N/A
	delivery rate: 100 l/min ± 5%;	ACS)	N/A
Q.	water pressure: to be adjusted to achieve the specified delivery rate;		N/A
	core of the substantial stream: circle of approximately 120 mm diameter at 2.5 m distance from nozzle;		N/A
	test duration per square metre of enclosure surface area likely to be sprayed: 1 min;		N/A
	minimum test duration: 3 min;		N/A
	distance from nozzle to enclosure surface: between 2.5 and 3 m.		N/A
14.2.7	Test for second characteristic numeral 7: tem and 1 m	porary immersion between 0.15	_

TRF No. IEC 60529 B

KSIGN(Guangdong) Testing Co., Ltd.

Add.: West Side of 1/F., Building C, Zone A, Fuyuan New Factory, Jiujiu Industrial Park, Minzhu, Shatou, Shajing, Bao'an District, Shenzhen, Guangdong, China



Page 22 of 29

Report No: KS2209S4294SX1

	IEC 60529	1289	
Clause	Requirement + Test	Result - Remark	Verdict
	The test is made by completely immersing the er position as specified by the manufacturer so that satisfied:		_
	a) the lowest point of enclosures with a height less than 850 mm is located 1000 mm below the surface of the water;		N/A
	b) the highest point of enclosures with a height equal to or greater than 850 mm is located 150 mm below the surface of the water;		N/A
	c) the duration of the test is 30 min;		N/A
	d) the water temperature does not differ from that of the equipment by more than 5K.		N/A
	However, a modified requirement may be specified in the relevant product standard if the tests are to be made when the equipment is energized and/or its parts in motion		N/A
14.2.8	Test for second characteristic numeral 8: con agreement	tinuous immersion subject to	_
3	Unless there is a relevant product standard, the test conditions are subject to agreement between manufacturer and user,		N/A
y	but they shall be more severe than those prescribed in 14.2.7		N/A
	And they shall take account of the condition that the enclosure will be continuously immersed in actual use.		N/A
14.2.9	Test for second characteristic numeral 9 by h water jetting	igh pressure and temperature	_
×	The test is made by spraying the enclosure with a stream of water from a standard test nozzle as shown in Figures 7, 8 and 9.		N/A
\$	The set-up for measuring the impact force of the water jet is given in Figure 10.		N/A
>	The distribution force shall be verified at upper and lower limits of distance tolerance range (see Figure 11).		N/A
	a) For small enclosures (largest dimension less than 250 mm), the enclosure shall be mounted on the test device shown in Figure 12.		N/A
	turntable speed: 5 r/min ± 1 r/min	(28)	N/A
	spray positions: 0°, 30°, 60°, 90°		N/A
CN	The test duration is 30s per position.	X#	N/A

TRF No. IEC 60529 B

KSIGN(Guangdong) Testing Co., Ltd.

Add.: West Side of 1/F., Building C, Zone A, Fuyuan New Factory, Jiujiu Industrial Park, Minzhu, Shatou, Shajing, Bao'an District, Shenzhen, Guangdong, China



Page 23 of 29

Report No	: KS2209S4	294SX1
-----------	------------	--------

	IEC 60529		
Clause	Requirement + Test	Result - Remark	Verdict
	b) For large enclosures (largest dimension greater than or equal to 250 mm), the enclosure shall be mounted as per intended use. The entire exposed surface area of the enclosure shall be subjected to the spray at some point during the test procedure.		N/A
	spray positions: the enclosure shall be sprayed from all practical directions covering the entire surface area and the spray shall be, as far as possible, perpendicular to the sprayed surface.		N/A
	distance between nozzle and sample under test shall be 175 ± 25 mm.		N/A
	The test duration is 1 min/m² of the calculated surface area of the enclosure (excluding any mounting surface), with a minimum duration of 3 min.		N/A
14.3	Acceptance conditions	<u> X</u>	
<u> </u>	After testing in accordance with the appropriate requirements of 14.2.1 to 14.2.9 the enclosure shall be inspected for ingress of water.		Р
)	It is the responsibility of the relevant Technical Committee to specify the amount of water which may be allowed to enter the enclosure and the details of a dieletric strength test, if any.		Р
	In general, if any water has entered, it shall not:	Alice.	
	be sufficient to interfere with the correct operation of the equipment or impair safety;		P
	deposit on insulation parts where it could lead to tracking along the creepage distances;		P
×	reach live parts or windings not designed to operate when wet;		Р
Qu.	accumulate near the cable end or enter the cable if any.		Р
	If the enclosure is provided with drain-holes, it should be proved by inspection that any water which enters does not accumulate and that it drains away without doing any harm to the equipment.		N/A
	For enclosures without drain-holes, the relevant product standard shall specify the acceptance conditions if water can accumulate to reach live parts		N/A

15	Tests for protection against access to hazardous parts indicated by the	_
	additional letter	

TRF No. IEC 60529 B

KSIGN(Guangdong) Testing Co., Ltd.

Add.: West Side of 1/F., Building C, Zone A, Fuyuan New Factory, Jiujiu Industrial Park, Minzhu, Shatou, Shajing, Bao'an District, Shenzhen, Guangdong, China



	Page 24 of 29	Report No: KS2209	S4294SX
11110	IEC 60529	///	
Clause	Requirement + Test	Result - Remark	Verdict
15.1	Access probes		_
	Access probes to verify the protection of persons against access to hazardous parts are given in Table 6.		N/A
15.2	Test conditions	386	1
	The access probe is pushed against any openings of the enclosure with the force specified in Table 6.		N/A
	If it partly or fully penetrates, it is placed in every possible position, but in no case shall the stop face fully penetrate through the opening.		N/A
	Internal barriers are considered part of the enclosure as defined in 3.1.		N/A
	For tests on low-voltage equipment, a low-voltage supply (of not less than 40 V and not more than 50 V) in series with a suitable lamp should be connected between the probe and the hazardous parts inside the enclosure.		N/A
	Hazardous live parts covered only with varnish or paint, or protected by oxidation or by a similar process, are covered by a metal foil electrically connected to those parts which are normally live in operation.		N/A
	The signal-circuit method should also be applied to the hazardous moving parts of high-voltage equipment.		N/A
	Internal moving parts may be operated slowly, where this is possible.		N/A
15.3	Acceptance conditions		-
	The protection is satisfactory if adequate clearance is kept between the access probe and hazardous parts.		N/A
	In the case of the test for the additional letter B, the jointed test finger may penetrate to its 80mm length, but the stop face (Ø 50 x20 mm) shall not pass through the opening.		N/A
	Starting from the straight position, both joints of the test finger shall be successively bent through an angle of up to 90° with respect to the axis of the adjoining section of the finger and shall be placed in every possible position.		N/A

TRF No. IEC 60529 B

KSIGN(Guangdong) Testing Co., Ltd.

Add.: West Side of 1/F., Building C, Zone A, Fuyuan New Factory, Jiujiu Industrial Park, Minzhu, Shatou, Shajing, Bao'an District, Shenzhen, Guangdong, China

N/A

Tel.: +86 755 2985 2678 Fax.: +86 755 2985 2397 E-mail: info@gdksign.cn Website: www.gdksign.com

In case of the tests for the additional letters C

and D, the access probe may penetrate to its full length, but the stop face shall not fully

penetrate through the opening.



Page 25 of 29

Report No	KS2209S4294SX1
-----------	----------------

IEC 60529			
Clause	Requirement + Test	Result - Remark	Verdict
	See Annex A for further clarification.		N/A
	Conditions for verification of adequate clearance are identical with those given in 12.3.1, 12.3.2 and 12.3.3.	16 ₆₀	N/A


Annex B	Summary of responsibilities of relevant technical committees	N/A
Annex ZA	(normative)(EN 60529)	N/A
	Other International Publications quoted in this standard with the references of the relevant European Publications	



Page 26 of 29 Photo documentation

Report No: KS2209S4294SX1








Figure 2 Overall view

TRF No. IEC 60529 B

KSIGN(Guangdong) Testing Co., Ltd.

Add.: West Side of 1/F., Building C, Zone A, Fuyuan New Factory, Jiujiu Industrial Park, Minzhu, Shatou, Shajing, Bao'an District, Shenzhen, Guangdong, China



Page 27 of 29

Photo documentation





Figure 3 Port view



TRF No. IEC 60529 B

KSIGN(Guangdong) Testing Co., Ltd.

Add.: West Side of 1/F., Building C, Zone A, Fuyuan New Factory, Jiujiu Industrial Park, Minzhu, Shatou, Shajing, Bao'an District, Shenzhen, Guangdong, China



Page 28 of 29

Photo documentation

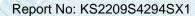




Figure 5 Product view after IPX3 test



Figure 6 Internal view after IPX3 test

TRF No. IEC 60529 B

KSIGN(Guangdong) Testing Co., Ltd.

Add.: West Side of 1/F., Building C, Zone A, Fuyuan New Factory, Jiujiu Industrial Park, Minzhu, Shatou, Shajing, Bao'an District, Shenzhen, Guangdong, China



Page 29 of 29

Photo documentation

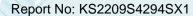




Figure 7 Internal view after IPX3 test

===End of report===

TRF No. IEC 60529 B

KSIGN(Guangdong) Testing Co., Ltd.

Add.: West Side of 1/F., Building C, Zone A, Fuyuan New Factory, Jiujiu Industrial Park, Minzhu, Shatou, Shajing, Bao'an District, Shenzhen, Guangdong, China